



REALISING AFRICA'S POTENTIAL Sustainability Report | 2020







Old Mutual Alternative Investments Four Focus Area Highlights



3.71 Million tons CO2 equivalent offset



Gender equality

42% Female employees



Decent work





Old Mutual representation on boards

Governance



AllM is part of the Old Mutual Alternative Investments Group, one of Africa's largest private alternative investment managers, with R59.76 billion (USD 4.07 billion)* under management in infrastructure, private equity, and impact investing assets.

*as at 31 December 2020

Purpose of **Report**

The overall purpose of this report is to provide insights into our business and our investments beyond more than just financial returns. We have adopted various international ESG standards and frameworks, using the United Nations Sustainable Development Goals as the topline framework to drive positive outcomes. The report provides an overview of our ESG approach, our focus areas, ESG performance, and what ESG topics we think are important to take note of. We seek to understand our footprint, assess what is possible to change in that footprint, then drive and measure that positive outcome.

Report Structure

- INTRODUCTION
- LEADERSHIP MESSAGE
- ESG TRENDS
- ESG PERFORMANCE



SUSTAINABILITY INSIGHTS


Old Mutual Alternative Investments Overview



AIIM

African Infrastructure Investment Managers (AIIM) has 19 years of unmatched infrastructure investment experience across the African continent with investments throughout Sub-Saharan Africa and R28.57 billion (USD 1.9 billion) * AUM. AIIM's 33-member strong investment team are based out of five locally staffed offices across the continent, providing local experience and expertise. The track record extends across seven funds with more than 60 investments across the transport, renewable energy, power generation, digital and communication infrastructure sectors in 19 countries.

AllM's objective is to target investments with potential to produce strong long-term returns and simultaneously result in positive social and environmental impact. Our commitment to responsible investment is central to AllM's investment objectives and to fulfilling our fiduciary duties towards our shareholders and beneficiaries. We believe that embedding environmental, social and governance thinking into our investment decision making is critical and is followed closely by seeking to unlock positive impacts for project stakeholders and communities.



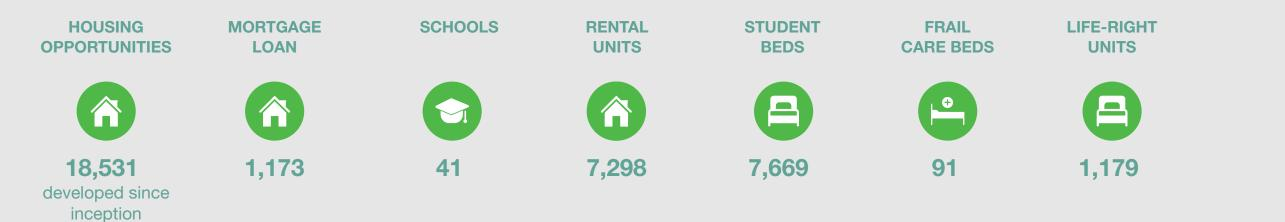
Old Mutual Alternative Investments Overview





The Impact Investing fund manager has been a leader in generating positive social and environmental impact alongside financial returns since 2007, identifying assets and regions where gaps or backlogs in social infrastructure have been identified. We seek to create commercially sustainable investments that provide large scale positive impact which benefit lower to middle income communities, particularly in affordable housing and quality education. Our team manages more than R7.84 billion (USD 534 million) * across a range of funds.

The team is committed to ensuring that all investment decision-making is grounded in the commitment to responsible investing. Environmental, social and governance (ESG) factors are at the forefront of our investment decisions. The commitment to create positive impact is evident in the housing portfolio where 33% of the Greenfields rental portfolio achieved green building certification, conserving water and energy. The quality of education in the schools' portfolio is evident in the excellent matric results achieved year-on-year.



OMPE




Old Mutual Private Equity (OMPE) is a leading private equity manager in South Africa, founded in 2000 to source, negotiate and manage private equity investments in South Africa. OMPE is one of the most established and respected private equity managers in South Africa with more than 100 years of combined relevant experience. Over the last two decades, the team has collectively invested R9 billion in 31 private equity transactions and realised 19 exits. The team, which currently manages private equity assets of more than R8.92 billion (USD 607 million) *, inclusive of its recently deployed OMPE Fund IV, has worked together for 15 years.

OMPE recognises that the successful management of private equity investments must be cognisant of the needs and priorities of all stakeholders. OMPE views the commitment to ESG factors as part of its broader responsibility to clients, shareholders and the communities in which it operates. Implementing ESG standards is at the core of our integrated investment process. We focus on investing responsibly to create long-term sustainable value.

MEDIA & ENTERTAINMENT **FINANCIAL SERVICES**

HEALTHCARE







RETAIL



AIIM Introduction

Our Approach

Our commitment to responsible investment is central to our investment objectives and to fulfilling our fiduciary duties towards our shareholders and beneficiaries. We believe that embedding environmental, social and governance (ESG) thinking into our investment decision-making is critical if we want to create positive futures and sustainable, superior, risk-adjusted returns for our clients.

We have adopted an ESG and Impact Management Framework to achieve our vision of continual improvement in ESG performance. We apply an equal focus on risk management and positive impact outcomes. We seek to deeply understand the trade-offs posed by investments, being thoughtful in our investment decisions, purposefully acting to be part of the solution in facing global ESG challenges.

Values & Drivers

Our ESG approach is underpinned by the following objectives:



CREATION OF POSITIVE **FUTURES**

We want to create positive futures for those affected by our investments, resulting in improved living standards, education, employment opportunities and stewardship of ecosystems in which we operate. To achieve this, we must move beyond a narrow focus on commercial/ financial returns and proactively seek investment opportunities that create value through positive sustainability outcomes.



SUSTAINABLE, **RISK-ADJUSTED RETURNS**

We undertake a holistic risk management approach by integrating ESG into our investment process. We strive for sustainable returns – returns that are achievable over the longer term, and we calibrate risk-adjusted returns – returns that have predicted and built in the cost of managing ESG risk and delivering improved ESG performance.

GREEN ECONOMY

> 'Green economic growth' refers to an

economic growth path that is profitdriven but also socially inclusive, resource efficient and low carbon. The term has been adopted globally as a counter-concept to traditional industrial economic growth, which focuses on increasing Gross Domestic Product above all other goals. We actively support investments into this Green Economy.

Four Focus Areas

To achieve meaningful, significant positive outcomes through our investment practices, AIIM has selected four key focus areas from a group-wide perspective. The four focus areas are:



Under these broad focus areas, we find our asset classes provide opportunity for positive impact through the themes of energy, carbon, social aspects, infrastructure and governance. We align these themes with specific United Nations Sustainable Development Goals. Our investment professionals understand

Negative vs Positive

Management of negative and positive potential impacts is equally important. Management of potential negative impacts from our investments is undertaken through our ESG risk management practices.

Management of potential positive impacts is undertaken through our ESG value creation and positive impact practices. Both are managed throughout the investment lifecycle, with risk management ('do no harm') being the foundation of every investment. Each of our capabilities has a fit-for-purpose environmental and social management system (ESMS).

The ESMS is the system that drives the management of ESG risk and optimisation of positive impact. Impact measurement

and management falls under the processes of the ESMS.

that each of these themes are critical in every investment.

UN SDGs - The top-line goals to drive toward



From a portfolio company perspective, ESG metrics and information can be mapped to the broad goals of an SDG. We have assessed the 17 SDGs in the context of our current and potential future set of portfolio assets.

an top The The Manual The Tritle and

Including the four key themes, we have selected those

outcomes across our broad portfolio and those that are also relevant within our context.

Our guiding philosophy here has been to focus on where we can practically make a difference and consequently target our efforts in these areas. Within each of the SDG categories selected, we have chosen specific metrics that we believe

Our investments are particularly aligned with the following SDGs:



INDIRECTLY AIIM ALSO CONTRIBUTES TO SDG: 01 NO POVERTY

SDG: 02 END HUNGER, ACHIEVE FOOD SECURITY AND IMPROVED NUTRITION

SDG: 05 GENDER EQUALITY

SDG: 07 AFFORDABLE & CLEAN ENERGY

SDG: 08 DECENT WORK AND **ECONOMIC GROWTH**



SDG: 09 INDUSTRY, INNOVATION, **INFRASTRUCTURES**

SDG: 11 SUSTAINABLE CITIES AND COMMUNITIES

SDG: 12 RESPONSIBLE CONSUMPTION & PRODUCTION

SDG: 13 CLIMATE ACTION

SDG: 17 TO REVITALIZE THE GLOBAL PARTNERSHIP FOR SUSTAINABLE DEVELOPMENT

Standards and Guidelines

We are committed to implementing best ESG international practice appropriate for the nature of our investments. Standards and guidelines that we adhere to include:


- Applicable country(s) ESG-related legislation
- United Nations Principles for Responsible Investment (signatory status)
- United Nations Global Compact (participant status through Old Mutual Limited)
- United Nations Guiding Principles on Business and Human Rights
- United Nations Sustainable Development Goals
- Equator Principles
- International Finance Corporation Performance Standards
- International Finance Corporation / World Bank EHS Guidelines

- Task Force on Climate-related Financial Disclosures (TCFD)
- Sustainability Accounting Standards Board (SASB) Materiality
- 2x Challenge
- Institutional Limited Partners Association (ILPA) Diversity in Action
- King IV Code for Corporate Governance

Impact Investing and other identified impact investments across AIIM adhere to the following impact investing-related standards and guidelines:

United Nations Sustainable Development Goals Impact Framework Global Impact Investing Network (GIIN) Framework (member status) IFC Operating Principles for Impact Management







Approach to Impact Measurement

The adage of 'you cannot manage what you do not measure' also holds true in the ESG and impact investing practice. Investments that claim to result in positive outcomes require credible, robust measurement to evidence such impact.

The IFC has identified three dominant frameworks adopted for impact 'measurement' frameworks which they refer to as archetypes. These include:

- Impact target archetype (actual measurement of defined metrics against a target/goal)
- Impact rating archetype (a qualitative assessment of the significance of the impact)

undertaken to assess progress or lack thereof.

To understand which metrics should be measured for positive impact, AIIM uses a Theory of Change approach. The Theory of Change explains the process of change that is expected to occur as a result of the activities that are implemented by the investment.

It does this through outlining the change pathways toward a

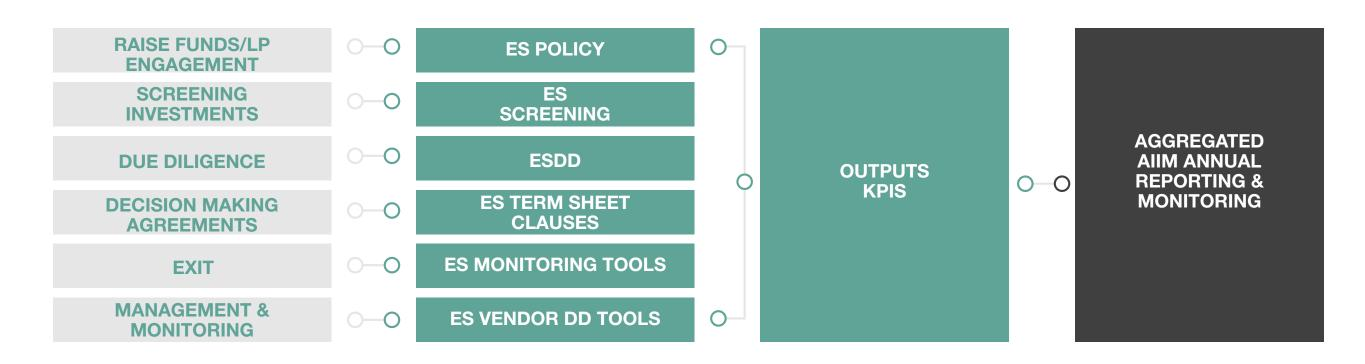
Impact monetisation archetype (a quantitative calculation of the degree of impact)

It is critical to identify that there is a difference between 'measurement' and 'rating', and that these are not mutually exclusive archetypes. Our primary approach is the impact target archetype. Measurement of relevant metrics is

desired end impact, identifying the casual linkages along the pathways. We have mapped out Theories of Change at an asset class level for our impact investing activities.

AIIM also uses the dimensions of impact as defined by the Impact Management Project to establish the nature and extent of positive impact.

Our Environmental and Social Management System (ESMS)



We have developed and implemented an integrated ESMS as a robust and embedded approach to addressing environmental and social management requirements across our fund portfolios and a framework for more efficient and transparent ESG reporting to our stakeholders.

The ESMS is fit-for-purpose: it is made up of a set of policies, procedures, tools, and reporting guidance customised to help identify, assess, manage and report on ESG risks associated with our assets and portfolio companies, and identify opportunities for positive impact.

The ESMS is designed to fully integrate ESG into our investment lifecycle. The ESMS allows us to:

- Integrate ESG issues directly into the investment decisionmaking processes
- Set clear requirements for its portfolio companies to develop and implement

ESG systems to ensure they can meet our ESG standards:

- Provide a framework for reporting and disclosure on ESG aspects to AIIM by our portfolio companies; and
- Work in partnership with our portfolio companies to help identify and implement ESG opportunities and create sustainable value-add to enhance their overall financial performance.

Climate Change

Our Climate Focus

AllM's approach to tackle climate change is primarily driven by two themes, the transition to a cleaner, sustainable energy mix and the reduction of our carbon footprint. Ultimately, we aim to provide more renewable energy than our carbon footprint.



UN SDG 7: Affordable and clean energy

We directly contribute to climate action and UN SDG 7 through the Energy theme. Specifically, our investments provide access to affordable, reliable, and modern energy services (target 7.1) and substantially increase the share of renewable energy in the energy mix (target 7.2).

AIIM has invested in and manages 32 large-scale renewables facilities with a total installed capacity of 2.32 gigawatts (GW). In 2020 alone, AIIM-managed facilities produced 3,521 gigawatt hours (GWh) of renewable energy, equivalent to powering 1,071,901 middle-income homes with clean energy. Many of these facilities have been invested in through the highly successful Renewable Energy Independent Power Producer Procurement (REIPPP) program in South Africa, providing 29% of installed renewable energy capacity in South Africa.

For a detailed breakdown of our tracked progress please see the ESG performance under the Energy theme. Lesedi and Letsatsi are two examples of the 32 renewable energy facilities achieving these outcomes. The two 69 megawatt (MW) solar photovoltaic plants have produced an average of 295,000 megawatt hours (MWhr) of renewable energy every year, resulting in annual emissions offset of about 297,000 tons of carbon dioxide equivalents (tCO₂e). Read the case study.

AllM's investments into the off-grid power sector is also contributing to transitioning the energy mix.

Our investments into two portfolio companies focused on solar home systems (BBOXX and DC Go) and two companies concentrating on providing reliable solar or hybrid solar/diesel power to small and medium-sized businesses (Orionis and Starsight Energy) have to date installed 20,733 active solar-home-systems and 64 MW of capacity, offsetting 10,759 tCO₂ equivalents.



UN SDG 13: Climate action

Through the implementation of the Task Force on Climate-Related Financial Disclosures (TCFD) framework, AIIM has sought to understand the carbon footprint of its portfolios and opportunities of reducing this footprint.

Although SDG 13 targets are pointed at country level action, AIIM is working on increasing the portfolio's resilience and adaptive capacity to climate-related hazards (target 13.1), integrating climate change measures into policies, strategies, and planning (target 13.2) and providing internal training on climate change mitigation, resilience, and adaptation (target 13.3). From coverage of c. 70% of investments, the carbon This carbon footprint is already accounted for with the resulting more than 3.7 million tCO_2 equivalent offset generated by renewable energy investments. For a detailed breakdown of our tracked progress please see the ESG performance under the carbon theme.

Starsight Energy is an example of driving carbon efficiency and reductions. In 2020 Starsight Energy's systems produced 13.2 GWh (5.3 GWh non-renewable and 7.9 GWh renewable) of power, the equivalent of powering c. 20,000 households, with most of the power being produced from renewable energy. The carbon emissions savings for 2020 were 3,268

footprint for 2020 was 158,662 tCO_{$_2$} equivalent.



Decent work and economic growth

AllM seeks to build a sustainable 'ecosystem' in the jurisdictions in which we invest under the focus area of decent work and economic growth. We see this practically playing out through the key themes of education, sustainable infrastructure and creation of safe, decent work opportunities. This focus area provides strong links between SDGs 8, 9 and 11.



UN SDG 9: Industry, innovation and infrastructure

We strive to invest in sustainable infrastructure and industry. Current investments directly contribute to inclusive access to quality, reliable, sustainable, and resilient industry and infrastructure – including small-scale industrial and other enterprises and increasing the access to information and communications technology (SDG 9 targets 9.1, 9.2, 9.3 and 9.c).

For a detailed breakdown of our tracked progress please see the ESG performance, alongside the various case studies under the Sustainability Insights section.

UN SDG 8: Decent work and economic growth

Across all our investment activities, AIIM drives the creation of inclusive, sustainable economic growth, providing safe and decent work opportunities. We contribute to gross domestic product growth (targets 8.1 and 8.2), sustainable resource consumption and efficiency (target 8.4) and increased inclusive employment (target 8.5).

By applying international standards, we seek to mitigate and manage the risks of forced labour, child labour, modern slavery and human trafficking (target 8.7) and protect labour rights, promoting a safe and secure working environment for all employees (target 8.8). For a detailed breakdown of our tracked progress please see the ESG performance under the Social and Health and Safety themes.



Within the focus area of diversity, AIIM seeks to achieve positive outcomes for inclusive and gender-equal employment; and reduce inequalities, through the transformation of work forces and the representation of historically disadvantaged South Africans. We believe that businesses with diverse and inclusive workforces are more resilient, providing for a sustainable society and economy.

Our Diversity Focus

5	EINDER EDUALITY
	₫

UN SDG 5: Gender equality

While some aspects of gender equality are more challenging to directly address in our professional capacity, we can as professionals drive the empowerment of women in our own business and in our portfolio companies. Across all our investments, AIIM seeks to end all forms of discrimination against women (target 5.1), end all forms of violence against women and girls in our portfolio companies and supply chains (target 5.2) and ensure women's full and effective participation and equal opportunities for leadership (target 5.5).

We require the implementation of best practice gender equality, protection, and anti-discrimination policies across the portfolios. We actively track overall female representation in the workforce, and representation at management and board levels.

For a detailed breakdown of progress see the ESG performance under the social theme.



UN SDG 10: Reduced inequalities

In all AIIM's South African investments, we seek to promote the social, economic and political inclusion of all through tracking the representation of historically disadvantaged South Africans (HDSAs) (target 10.2).

We currently track overall HDSA representation in the portfolio company, representation at the management level and at board level. To further explore our progress on this please see the tracked data on HDSAs across our portfolios under the ESG performance social theme.

Governance

Our Governance Focus

KAP

Governance is a cornerstone of organisational sustainability. We believe that good governance lies at the heart of a sustainable business that delivers returns for all stakeholders, including shareholders, lenders, employees, suppliers, and the communities in which we invest.

As a responsible investor, AIIM maintains a continual focus on governance aspects in our investment decision-making and active stewardship of assets.

AllM applies good governance practices in all portfolio companies, with adherence to local governance-related laws and a reference to the King IV Report on good corporate governance.



UN SDG 16: Peace, justice and strong institutions

In terms of SDG 16 AIIM seeks to promote the rule of law (target 16.3), reduce illicit actions in portfolio companies (target 16.4), reduce corruption and bribery (target 16.5), increase transparency within portfolio companies (target 16.6) and promote inclusive, participatory and representative decision-making (target 16.7).

As part of the responsible stewardship commitment, AIIM investment professionals provide active input at the Board and Subcommittee levels in portfolio companies. From an ESG perspective AIIM strives to have portfolio companies either have a dedicated Subcommittee mandated to monitor ESG aspects, or ESG aspects included in another Subcommittee.

AllM has also included technical specialists with sectorspecific experience to join certain Boards as Independent non-executive directors, allowing for increased Board expertise and performance.

AllM also supports portfolio companies in the implementation of robust environmental, social, health and safety management systems. The development and execution of such systems provide the functional governance aspects to the portfolio companies' policies and commitments to sound environmental, social, health and safety practices. For a breakdown of governance progress sees the ESG performance Governance theme.

Our Journey

We are committed to investing responsibly and has been on a steady and focused responsible investment journey. As allocators of capital we believe that incorporating the consideration of environmental, social and governance (ESG) factors into our investment and ownership decisions makes good investment sense. We firmly believe that, as the custodian of our shareholders' and beneficiaries' long-term futures, it is the right thing to do.

1970 - 1998

Unlisted instruments managed on Old Mutual's balance sheet.

1999

IDEAS Managed Fund established with an explicit social development mandate, focusing on economic, social and renewable energy infrastructure.

2000

African Infrastructure Investment Managers (AIIM) were established in a joint venture with Macquarie and appointed to manage the South Africa Infrastructure Fund (SAIF).

2003

Financial Sector Charter (FSC) signed, a voluntary transformation charter by South Africa's largest financial sector participants and the catalyst for the creation of the Impact Funds.

>2012

AIIM Apollo and IDEAS Renewable Energy Sub-Fund launched.

2013

AllM becomes a first-mover and leading equity investor in renewable power plants in South Africa, with the construction of the Cookhouse Wind Farm, the first wind farm in South Africa, followed by the Umoya Wind Farm and the REISA Solar Farm. AllM Nairobi office opened, furthering the in-region presence in East Africa. The Africa Fund of Funds launched.

2015

Old Mutual Retirement Accommodation Fund (OMRAF) launched, with a focus on investment in retirement accommodation aimed at the middle- to upper-income market. AIIM acquires 100% of AIIM. AIIM appoints first full-time internal ESG Advisor. OMPE Fund IV reached the final close.

2004

Old Mutual Private Equity (OMPE) Fund I and the AIIM African Infrastructure Investment Fund (AIIF) Iaunched. Old Mutual Alternative Investments begins to scale.

2006

AIIM Empowerment Fund (IEF) were established, enabling black economic empowerment in infrastructure investments, addressing past inequalities.

2007

Impact Investing was established with a plan to commit R3.4 billion in development finance for the creation of some 60,000 housing units over a five to 10-year period.

2008

International Private Equity Fund of Funds established.

2009

International Fund of Funds I launched.

2010

Impact Investing Housing Impact Fund South Africa (HIFSA) launched, with a social development mandate of investing into affordable housing.

2011

Impact Investing Schools and Education Impact Investment Fund South Africa (Schools Investment Fund) launched with a focus on affordable private schooling in South Africa. AllM Lagos office opened allowing for in-region presence in West Africa, coinciding with the launch of the AlIF2 Fund which had the first environmental and social management system

2016

AllM appoints second ESG Advisor. AllM embarks on the development and implementation of fit-forpurpose ESMSs for each of the capabilities. An ESMS benchmarking exercise was undertaken to consider the best ESMSs globally within private market fund managers. From this benchmark, new fit-for-purpose ESMSs developed and implemented.

2017

AIIM Abidjan Office opened, allowing greater inregion presence in West and Francophone Africa. AIIM appoints third ESG Advisor.

2019

AllM AllF3 Fund launched. ESG practice across AllM was established with four dedicated ESG specialists. AllM's ESG and Impact Management Framework further built out and implemented. AllM reaches 28 renewable power plants under management, Impact Funds 36 affordable schools and 17,110 affordable housing units transferred. AllM funds shortlisted for five global awards for ESG, with AllM winning SuperReturn Africa ESG Manager of the Year award and Investment Week Best Ethical Alternative Asset Fund award.

2020

Impact Investing launch EduFund, the second affordable school's fund. Across AIIM the Task Force on climaterelated Financial Disclosures (TCFD) implementation begins to better measure and manage climate related risks. AIIM reaches 32 renewable power plants under management, while Impact Investing reaches 41 affordable schools and 18,426 affordable housing units



transferred. AIIM ES Policy is updated and Modern

Slavery Policy established.

Leadership Message

2020 will be remembered as an exceedingly difficult year: a sweeping pandemic creating fear across the globe, economic shutdowns resulting in financial stress and in some cases bankruptcy, protests centred around human rights, deep personal tragedy – a world turned upside down. Uncertainty the general theme.

Our investment managers worked relentlessly with portfolio company management teams, dealing with the stresses created by the pandemic. Employee health and welfare came to the fore, financial and operational systems were tested. I will always remember the tenacity of my colleagues supporting their respective portfolio company management teams toward greater resilience, ultimately striving to make their investments more sustainable. Perhaps we have all gained a deeper appreciation of the importance and allencompassing concept that sustainability is.

Within this context there is also the rapid shifting of sustainability expectations and regulations. The Biden administration lost no

time in reinstating climate change as a priority onto the United States agenda. Global heavy weights of asset management have made significant sustainability-related pledges and commitments. Furthermore, the Task Force for Climaterelated Financial Disclosures (TCFD) is now well established in the financial sector, and on the back of the success of the TCFD, the Taskforce on Nature-related Financial Disclosures (TNFD) gains increased traction. There is also a relatively rapid global retreat from fossil fuel investment, resulting in energy transitions. Global ESG standard setters have come together to collaborate, including the IFRS Foundation, likely to entrench the sustainability lens into corporate reporting.

The real question is – are we acting fast enough? Enacting significant course direction? Changing business and investment decisions? Data on already locked-in and forecast climate change, on biodiversity loss and increasing social vulnerability of many gives us that answer. No, we are not. The next question then is – are we brave enough to step into this new space of uncertainty as business and investment professionals? Perhaps the external risks being crystalised into actual shocks through 2020 can serve to galvanise us, that collectively we can deal with such extreme shifts, and we must. We must create and navigate a new road ahead.

What are some of the possible implications of such a new road? Investment professionals will need to continually improve on the accurate identification and calibration of ESG-related risks, taking commensurate action to the risk faced.

• Consideration of new models of valuation, beyond traditional financial methodologies.

AllM remains committed to ESG best practice, having implemented sustainable development for more than two decades.

Strategically AIIM, through the challenges of 2020, continued to focus on four main themes: climate change, decent work, diversity, and governance. This approach aided in bringing clarity of what really matters in our investments, and delivering outcomes to our clients and the communities in which we invest.

- Culture shifts away from exploitative gain to value creation.
- Setting of new investment strategies for investments that reach a new value creation outcome, standing firm on what is no longer acceptable to invest in, even if to forego lucrative short-term financial gains.
- Investment professionals will need to become more sustainability literate, being able to engage with and make decisions on sustainability information as much as they are comfortable with technical operations, legal and tax aspects of investments.
- Management remuneration and incentivisation will be aligned to broader value creation outcomes, meeting sustainability goals.
- The private sector cannot wait for regulators to formulate the perfect roadmap and solution. There is no perfect roadmap.
- The private sector needs to forge ahead, while working with government and regulators as much as possible, to play its part in creating the green and circular economies needed.
- ESG and sustainability reporting will take on new significance, on par with financial data and reporting.

In addition to the above implications, the most important will more than likely be the ability and willingness to identify and take advantage of new opportunities as economies experience transition. I have been asked which investment instruments I think are more important in achieving positive impact... private or listed equity? Private or listed debt? Green bonds? My response has always been that each part of the financial system needs to play its part as no single financial instrument is likely to solve the challenges we face. There will be an increasing need for managers of capital to deeply engage with capital providers as their clients on desired sustainability outcomes. I am particularly pleased with the increasing level of engagement with our clients on ESG, benefitting hugely from robust discussions, their view across a broad set of asset classes and ultimately collaborative solution planning. There Our portfolio offset 3.7 million tons of CO_2 equivalent, provided 3,520 GWh of renewable energy, employed 11,729 people as of December 2020 through direct investments (22% being female) and our investment professionals undertook best practice governance with 31% representation across our boards.

Through 2020 AIIM progressed in the implementation of the TCFD framework, identifying data sets for climate risk assessments and embarking on a portfolio-wide climate risk materiality assessment. As a business we progressed our thinking on fossil fuels, having already implemented a no coal fire power policy a few years ago, to undertaking detailed energy mix modelling for key African jurisdictions. In furtherance to this, we worked with our clients on Paris Agreement aligned criteria and approaches. We also worked with our clients on the Decent Work agenda, unpacking key metrics including those eventually published by the Global Impact Investing Network metrics framework, IRIS+.

We know that the economic path we have come from is entirely unsustainable. Even though a new road holds more uncertainty, it also holds hope for a better future.

Given the extraordinary global events of 2020, the first-hand experience through the pandemic that environmental and social externalities can significantly, negatively impact global economies and communities, the continued acceleration of public sentiment on climate change – it feels like in 2021 we



are at a tipping point. A tipping point beyond which there is going to be an absolute expectation that all businesses are on a dramatically new road to a sustainable future. I have hope in this.

Doon Alborough

will undoubtedly be new opportunities for investment managers



and their clients through the transition.

Continued impacts of a Global Pandemic

The year 2020 will be remembered worldwide through the lens of the Covid-19 global pandemic.

The virus has impacted all parts of our existence. Financial and economic systems, healthcare capability, work environment, movement of people, communities and personal lives to mention a few. The media has provided an avalanche of information on how the pandemic has impacted the globe.

One aspect of interest from an investment perspective is consideration of an

last 13 years been one of the fastest growing areas in asset management. The below table indicates the impact investing growth according to the GIIN's Annual Investor Survey Reports.3

The annual surveys provide insights from the world's leading impact investors and include mostly asset managers, as well as Development Finance Institutions, family offices, foundations and pension funds. The bulk of the investments were in private debt, equity and real assets. Prominent growth sectors included energy, finance, technology, housing, water & sanitation, food & agriculture, and healthcare.

The GIIN estimates the total impact investing market size at USD 715 billion and more than 1,720 organisations (2019: USD 502 billion, 42% increase).

This growth is further evidenced by the rise of sustainable bonds. According to Bloomberg4, the global sustainable debt market grew 29% to a record USD 732 billion in 2020, with the green bond market expected to reach USD 1 trillion in 2021. Social bond issuance in 2020 jumped 7-fold to USD 147.7 billion, helped by a substantial increase in bond issuance amid the Covid-19 fallout.

investment's resilience versus adaptive capability. Scott Nadler has provided an excellent analysis of this in his contribution to the *Tomorrow* publication and in this podcast. Investments' increased resilience and adaptive capability will be sought after outcomes from now on.

Capital flow into ESG and Impact Investing

The last few years have seen an increasing rate of capital flow into ESG-related investment products. 2020 saw a further acceleration of this on the back of resilient performance by ESG and Sustainability funds through the pandemic. In the public markets, the total assets in sustainable funds hit a record of almost USD 1.7tn in 2020, up 50% from 2019. In the private markets, we have seen a similar trend, under the banner of impact investing.

Impact investments, as defined by the Global Impact Investing Network (GIIN)2, are 'investments made with the intention to generate positive, measurable social and environmental impact alongside a financial return'.

ESG investing assesses environmental, social and governance factors as a financial risk mitigation, whereas impact investing proactively targets a specific positive impact outcome.

The term impact investing was coined in 2007 and has in the

Impact investments can be made in several ways; through a traditional model aligned with the theory of change, the concept of additionality and purpose-driven companies, to a more mainstream approach that focuses on medium and large businesses that deliver products or services to benefit society and the environment.

The world faces enormous social and environmental challenges, and impact investing is critical in addressing these. According to the World Economic Forum5, there is a USD 2.5 trillion gap in achieving the United Nations Sustainable Development Goals (SDGs). If anything, the Covid-19 pandemic magnified the social inequalities and environmental crisis we are facing on a global scale. The pandemic is a catalyst for change and demonstrates the need for more impact investing to step up efforts to deliver on the SDGs.

"The size of the impact investment network and the scale of the market are real signs of the true potential of impact investing. There is a growing recognition that if we do want a world that is sustainable, just, and inclusive, we must invest differently. People are realising that issues like climate change and inequality are continuing to advance around the world. Even pre-COVID, there was a recognition that investors and businesses need to operate differently." – Amit Bouri, Co-founder and CEO of the GIIN

Reporting year	No. of respondents	Capital invested (USDbn)	No of deals	AUM (USDbn)	Increase in AUM
2014	146	10.6	5,404	60	
2015	158	15.2	7,551	77	28%
2016	209	22.1	7,951	114	48%
2017	226	35.5	11,136	228	100%



AUM: Assets Under Management

Climate change and build-back-better

Climate change as arguably the greatest challenge facing our world has been well established for some time now, and continues to be the priority driving force behind the rise of ESG in capital markets. It will remain the key trend for the foreseeable future.

Although through the pandemic there has been understandably other focuses on health, well-being and economic impacts and recovery, it is equally understood that we cannot delay in adequately addressing climate risks.

It is also now well established that climate change is not a

future event we are still waiting to happen, it has already occurred and continues to occur in real time. In other words, we are living it, and a certain level of negative impact is already locked in. Climate risk actions are therefore not about avoiding negative climate-related impact entirely, instead they are about reducing the negative impacts as much as possible.

Build-back-better:

Linked to the record capital inflows to ESG based investment products, is the drive by many governments to 'build-backbetter' with the economic stimulus packages being rolled out globally as a response to the economic impacts of the pandemic. The key concept here is that future capital investments should be in line with a green economy outcome.

This approach sees green economy assets prioritised to receive funding, driving the transition to a low carbon and socially inclusive future economy. The question then arises, which assets and investments fall under the green economy? To answer this question governments and institutional investors are turning to green taxonomies, which establish criteria and certain asset classes that would be deemed to be green economy assets. The most globally recognised taxonomy at this stage being the European Union Taxonomy.

Source:

https://ec.europa.eu/info/business-economy-euro/banking-andfinance/sustainable-finance/eu-taxonomy-sustainable-activities_en

'McKinsey research shows that if we fail to adapt and dramatically reduce emissions, hundreds of millions of lives, trillions of dollars of economic activity, and the world's physical and natural capital will be at risk. Importantly, a low-carbon economic recovery could not only initiate the significant emissions reductions needed to halt climate change but also create more jobs and economic growth than a high-carbon recovery would.'

Source:

https://www.mckinsey.com/~/media/McKinsey/Business%20 Functions/Sustainability/Our%20Insights/McKinsey%20on%20 Climate%20Change/McKinsey-on-Climate-Change-Report-v2.pdf

The Intergovernmental Panel for Climate Change's (IPCC) Special Report on Global Warming of 1.5°C is now opined on alongside the Paris Agreement, as the world realises that limiting global temperature rise to below 2°C may not be enough, with less and less time to achieve this.





Our human and worker rights exposed

For many investors, the continued growth of ESG in financial services has been largely due to increased awareness of the urgency to address environmental and climate change risks. The 'S' in ESG remains arguably the most challenging to assess, analyse and embed in investment strategies, according to a 2019 Global ESG Survey by BNP Paribas⁶.

The United Nations Principles for Responsible Investment shares this sentiment: 'the social element of ESG issues can be the most difficult for investors to assess. Unlike environmental and governance issues, which are more easily defined, have an established track record of market data, and are often accompanied by robust regulation, social issues are less tangible, with less mature data to show how they can impact a company's performance.

But issues such as human rights, labour standards and gender equality-and the risks and opportunities they present to investors—are starting to gain prominence'7. Due to their complex, qualitative nature, social 'S' aspects have tended to receive less attention than 'E' and 'G' aspects.

The Covid-19 pandemic thrust human and worker rights into the spotlight and exposed the inequalities and structural weaknesses of our economic-, social- and healthcare systems. While the pandemic is primarily a public health emergency, the consequences have shown that it is much more than that, threatening the livelihoods and well-being of millions. Poverty, lack of social safety nets, inadequate health care, income inequality, gender-based violence, lack of technology and inadequate worker rights protections were just some

of the issues Covid-19 exposed. The most vulnerable in society have been the most negatively impacted – including women, children, the elderly, the disabled, migrant, and low skilled workers.

"A human crisis that is fast becoming a human rights crisis" -

The pandemic brought a harsh realisation that businesses are not only connected commercially to an economic system. They are also connected through humanity, from workers to their families and their communities. Business leadership realised that inadequate worker health protection not only endangered direct staff, but wider families and whole communities.

UN Secretary General Antonio Guterres, April 2020. The United Nations estimated 2.2 billion people were unable to wash their hands regularly because of limited access to water in 2020. Furthermore, 1.8 billion people could not properly social distance due to living conditions in overcrowded housing or being homeless on the streets. Illness and death from Covid-19 has been higher among communities that contend with poverty, unfavourable living and working conditions, discrimination and social exclusion. Hanwha

According to the World Bank, more than 100 million people were pushed into extreme poverty because of the pandemic and the International Labour Organization (ILO)10 estimated that the equivalent of 305 million jobs were lost during the second quarter of 2020. In South Africa, the unemployment rate hit an all-time high of 30.8% during the 3rd quarter of 202011. The United Nations Educational, Scientific and Cultural Organization (UNESCO)12 reported that over 1.5 billion learners in 165 countries were affected by school closures during the pandemic, with poor learners having inadequate access to data and internet to continue with distance learning.

that human and worker rights (Of customers, employees, health & safety, data security and the communities in which they operate) are adequately assessed, managed, and reported on.

Specifically in terms of human and worker rights, AIIM applies the United Nations Guiding Principles on Business and Human Rights, ILO and the International Finance Corporation



Performance Standard 2. We encourage all businesses to do

investee companies have sustainable business models and



ESG Data Standardisation the (and consolidation?)

The year 2020 will be remembered worldwide through the lens of the Covid-19 global pandemic. The virus has impacted all parts of our existence; financial and economic systems, healthcare capability, work environment, movement of people, communities and personal lives to mention a few.

The media has provided an avalanche of information on how the pandemic has impacted the globe. One aspect of interest from an investment perspective is consideration of an investment's resilience versus adaptive capability. Scott Nadler has provided an excellent analysis of this in his contribution to the Tomorrow publication and in this podcast. Investments' increased resilience and adaptive capability will be sought after outcomes from now on.

count', 'order

post()?>

Last year's Old Mutual Alternative Investments Sustainability Report covered the trend of ESG metric standardisation. We stated that what is needed is 'an International Financial Reporting Standard (IFRS)

for ESG', naming standard setters that would be involved.

Well, in the space of one year there have been significant movements in this direction and September 2020 was the month of announcements on the standardisation front. September saw five of the leading standard setters announce a shared vision for a comprehensive corporate reporting system, with a commitment to collaborate to achieve it.

The five standard setters include:

- Formerly 'Carbon Disclosure Project' (CDP);
- Climate Disclosure Standards Board (CDSB);
- Global Reporting Initiative (GRI);
- International Integrated Reporting Council (IIRC);
- and Sustainability Accounting Standards Board (SASB).

This announcement was backed by a paper titled Statement of Intent to Work Together Towards Comprehensive Corporate Reporting.

The stated intent of the collaboration is to provide:

- Joint market guidance on how our frameworks and standards can be applied in a complementary and additive way;
- A joint vision of how these elements could complement financially accepted accounting principles (Financial GAAP) and serve as a natural starting point for progress towards a more coherent, comprehensive corporate reporting system; and
- A joint commitment to drive toward this goal, through an ongoing programme of deeper collaboration between us, and a stated willingness to engage closely with other interested stakeholders.

The collaboration indicates how these currently separate frameworks could overlap and interlink to form a single reporting framework.

The five standards setters also committed to engaging with 'International Organization of Securities Commissions and the IFRS Foundation, including on how to connect sustainability disclosure standards focused on enterprise value creation to Financial GAAP.

The IFRS Foundation published the Consultation

Sustainability Standards Board (SSB) to sit alongside the IASB under the IFRS Foundation.

The objective of the SSB would be to develop and maintain a global set of sustainability reporting standards (initially focused on climate change risks), making use of existing sustainability frameworks and standards (such as CDP, CDSB, GRI, IIRC and SASB).

Together, the five already collaborating standard setters with the Task Force on Climate-related

Paper on Sustainability Reporting in September Financial Disclosures (TCFD), guide the majority of global sustainability and integrated reporting. 2020, proposing the establishment of a new



September 2020 also saw the World Economic Forum (WEF) alongside the big four accounting firms (Deloitte, KPMG, EY and PwC) publish the white paper Measuring Stakeholder Capitalism Towards: Common Metrics and Consistent Reporting of Sustainable Value Creation proposing 21 standard core metrics for ESG disclosure, with additional metrics as extensions.

In March 2021, the World Economic Forum endorsed the IFRS Foundation's SSB, with members of the WEF supporting the idea of using the existing frameworks as building blocks for a new ESG reporting standard. The IFRS Foundation has subsequently established a working group to accelerate convergence in global sustainability reporting standards and to undertake technical preparation for the proposed SSB.

The working group is intended to provide structured engagement with initiatives focused on enterprise value reporting, facilitating consolidation and reducing fragmentation in sustainability reporting standards. Members of the working group include the Financial Stability Board's TCFD, the Value Reporting Foundation representing the intended merger of the IIRC and SASB, the CDSB, and the WEF. Interestingly, while not announced as members of the working group, the group states it will engage closely with the GRI and CDP.

Source:

https://www.weforum.org/agenda/2021/03/yes-esg-is-complicated-together-we-can-simplify-it/

So whereto from here? The most influential player in the space, the IFRS Foundation, has stepped up into a leadership position on the standardisation of ESG reporting. This position has been given further credibility by the backing of the WEF. While still likely a few years off, there is now a real possibility that we may reach a global reporting standard for ESG. Standardisation is therefore clearly being driven forward. But what of 'consolidation'? Noting the intention of the IFRS Foundation working group to 'facilitate consolidation and reduce fragmentation of sustainability reporting standards', the question remains, to what extent will the established standard setters continue to exist? Could the conflicting agenda of Organization self-preservation hinder the market need for an IFRS for ESG. Time will tell.

Source:

https://www.ft.com/content/8e9f8204-83bf-4217-bc9e-d89396279c5b https://thegiin.org/impact-investing

GIIN Annual Impact Investor Survey Reports 2015 – 2020. https://thegiin.org/research-and-opinions/

https://www.bloomberg.com/news/articles/2021-01-11/social-bonds-propel-esg-issuance-to-record-732-billionin-2020

https://www.weforum.org/agenda/2020/01/unlocking-sdg-financing-decade-delivery/

https://static1.squarespace.com/static/59a87cd5f43b55f0179df0a5/t/5cb78f6915fcc07cd40eacc3/1555533682428 esg-global-survey-en-2019.pdf

https://corpgov.law.harvard.edu/2020/06/28/time-to-rethink-the-s-in-esg/

https://www.un.org/sites/un2.un.org/files/un policy brief on human rights and covid 23 april 2020.pdf

https://blogs.worldbank.org/opendata/updated-estimates-impact-covid-19-global-poverty-looking-back-2020-andoutlook-2021

https://www.ilo.org/global/about-the-ilo/newsroom/news/WCMS_749398/lang--en/index.html


Stats SA

UNESCO (2020a) COVID-19 educational disruption and response. Paris: UNESCO.



Energy Overview

AllM has a focus on the provision of energy as a key driver to economic development on the African continent, with an installed capacity of 2.3 GW and providing electricity to over 2 million households in 2020.



INSTALLED % OF TOTAL SOUTH AFRICAN POWER CAPACITY

29%

INSTALLED % OF TOTAL SOUTH AFRICAN RENEWABLES

2%

21,666

EQUIVALENT HOUSEHOLDS POWERED BY TOTAL **ENERGY PRODUCTION**

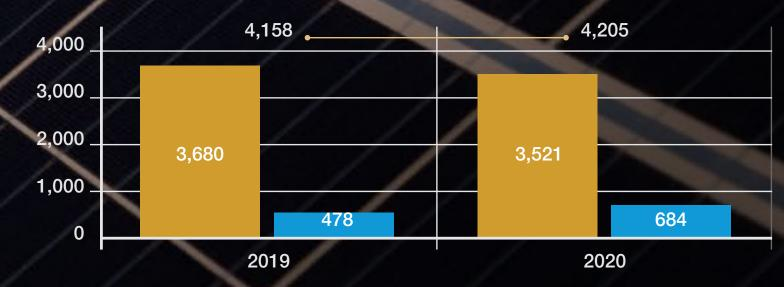
,071,901

EQUIVALENT HOUSEHOLDS POWERED **BY TOTAL ENERGY** PRODUCTION

Total energy	produced	l (GWh)
Non-renwable	e energy	produce

Renwable energy produced (GWh)

oduced (GWh)



ENERGY PRODUCED (GW)



Energy Overview

The decrease in energy production in 2020 is attributed to exiting two renewable energy facilities (REISA solar PV plant and the Cookhouse wind farm). The increase in non-renewable energy production from 356 GWh in 2019 to 582 GWh is associated with increased production by Cenpower, a multi-fuel power station in Ghana.

AIIF2



EQUIVALENT HOUSEHOLDS POWERED BY TOTAL ENERGY PRODUCTION

33,737

EQUIVALENT HOUSEHOLDS POWERED BY TOTAL ENERGY PRODUCTION RENEWABLE ENERGY FACILITIES



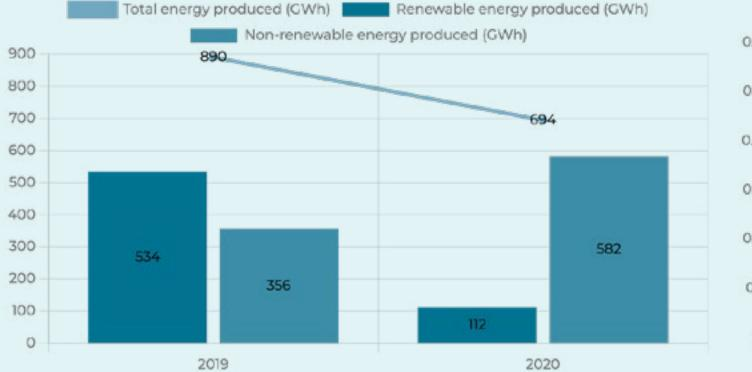
1 WIND FACILITIES (139 MW)



1 SOLAR FACILITIES (75 MW)

RENEWABLE ENERGY PRODUCED (GWh)







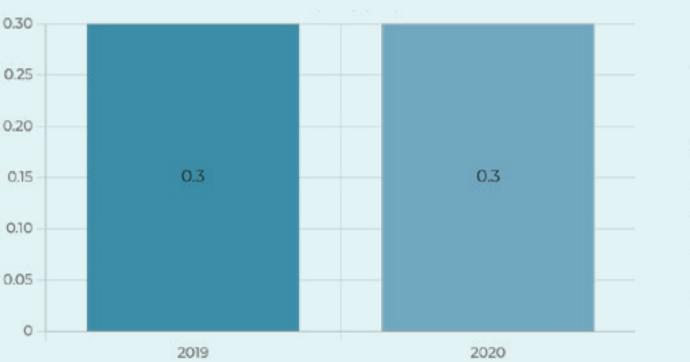


Energy Overview

Installed capacity has remained consistent across the two years although total energy production decreased slightly due to operational constraints at Albatros. The increase in households powered in 2020 compared to 2019 is due to the availability of more accurate grid factors for middle-income household consumption in the countries in which we operate (South Africa was used as a proxy in 2019).

AIIF3





ENERGY PRODUCED (GWh)

Total energy produced (GWh) Renewable energy produced (GWh) Non-renewable energy produced (GWh) no


INSTALLED CAPACITY (GW)



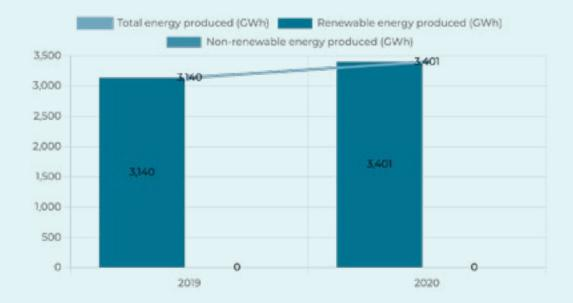


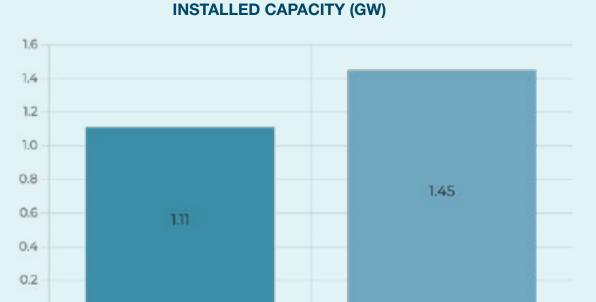
Installed capacity has increased to 1.45 GW in 2020 as additional renewable energy projects in the IDEAS fund reached commercial operations. IDEAS contributed almost a third of the renewable power produced in South Africa in 2020.

IDEAS



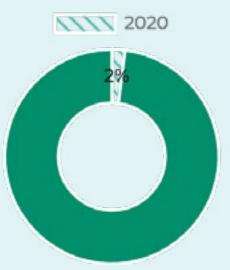
ENERGY PRODUCED (GWh)





2020

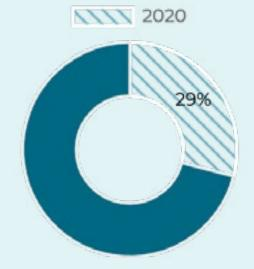
Installed percentage of total South African power capacity



Installed % of total South African renewables (% of capacity in MW

2019

0



28 RENEWABLE ENERGY FACILITIES




10 WIND FACILITIES (1126 MW)

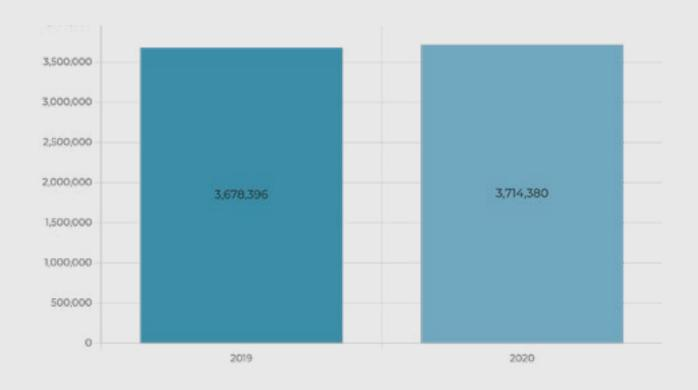
17 SOLAR FACILITIES (779 MW)

1 HYDRO FACILITIES (10 MW)

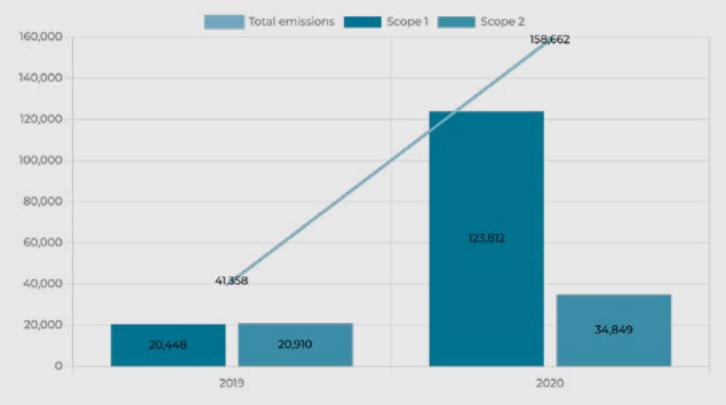
The emissions offset of 3.7 million tons of CO2 equivalent as a result of the renewable power investments is an outstanding achievement, driven mainly by the IDEAS fund in 2020, with an increase in this offset from 2019. The increase in Scope 1 direct emissions in 2020 is due to the increased power production of the Albatros and Cenpower thermal power plants.



TOTAL EMISSION OFFSET (TCO2E)




TOTAL EMISSIONS CO2E (TCO2E)



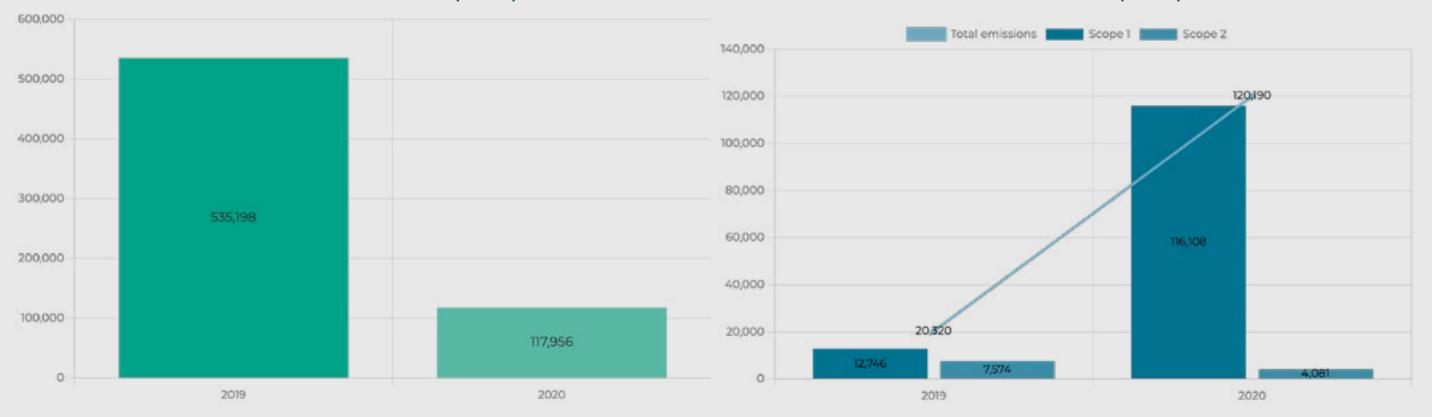
The increase in total CO2 equivalent emissions in the fund in 2020 is attributable to an increase in power production by the Cenpower thermal power plant (Scope 1). The decrease in emissions offset is due to the exit of the REISA solar PV plant and the Cookhouse wind farm from the fund.

AIIF2



TOTAL EMISSIONS CO2E (TCO2E)






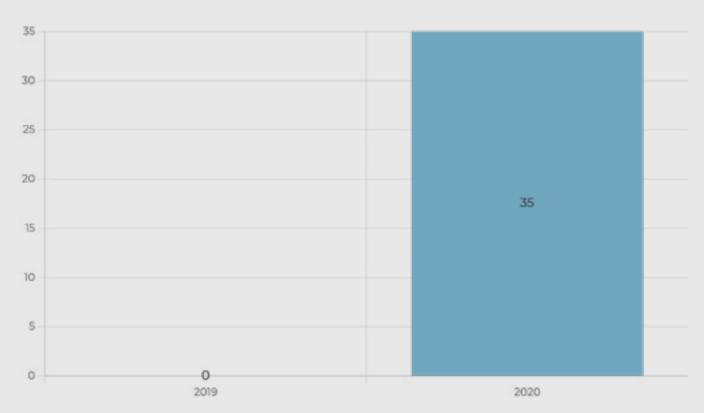


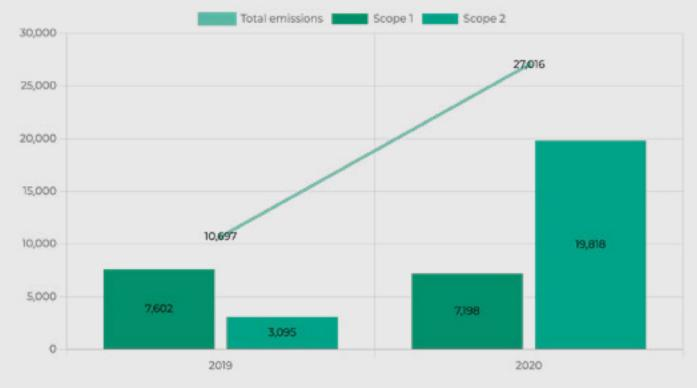
The increase in total CO2 equivalent emissions in the fund in 2020 is attributable to better reporting coverage across the airport infrastructure investments. Carbon emissions from the rest of the investments have remained constant.

AIIF3



TOTAL EMISSION OFFSET (TCO2E)






TOTAL EMISSIONS CO2E (TCO2E)



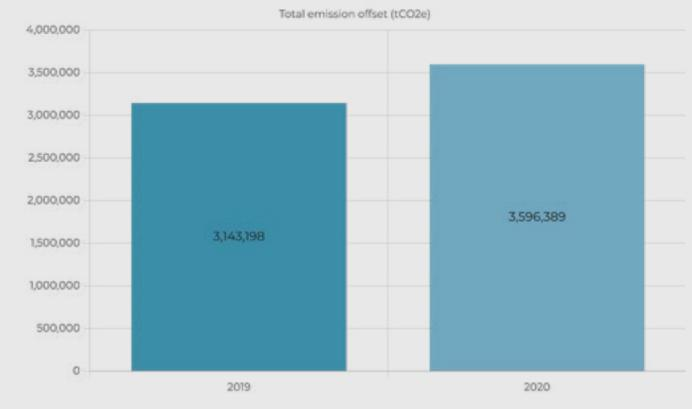
The net emissions offset of 3.6 million tons of CO2 equivalent as a result of the renewable power investments is an outstanding achievement by the IDEAS fund in 2020, with an increase in this offset from 2019. Electricity usage (Scope 2) remains the major carbon emissions contributor in the fund.

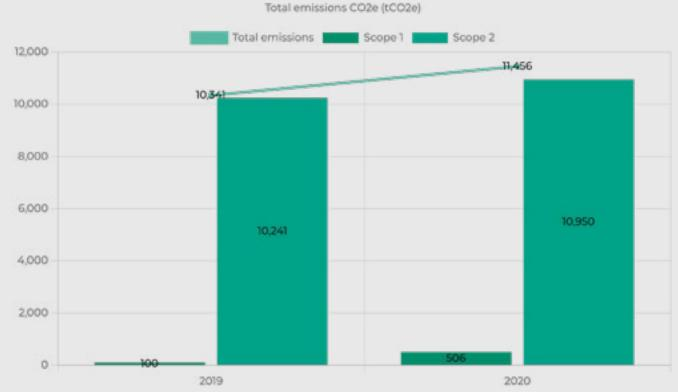
IDEAS



TOTAL EMISSION OFFSET (TCO2E)












Provision of decent work and diversity are two key themes for AIIM. While 2020 was an especially challenging year, total employment numbers across AIIM's portfolio have increased despite the Covid-19 pandemic to 11,729 in 2020. Historically disadvantaged South Africans (HDSAs) constituted over 55% of the workforce, an increase of 9%. However, representation in management has decreased. The percentage of females in the workforce and in management has decreased slightly from 2019 but remain above 20% across the funds.






PERCENTAGE OF HDSA EMPLOYEES PERCENTAGE OF FEMALES IN PERCENTAGE OF FEMALE EMPLOYEES MANAGEMENT Percentage of HDSAs males in management Percentage of HDSAs employees Percentage HD5As females in management 2020 2020 90 80 70 60 50 40 30 20 10 0 2019 2020



The increase in the number of employees in the fund despite exits is attributed to better reporting across the fund. Two South African (SA) assets have been exited, leaving only one SA asset in the fund and this has resulted in the number of historically disadvantaged South African (HDSA) females in management representation dropping to 0% in 2020.

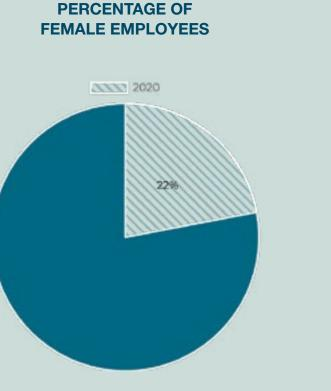
AIIF2



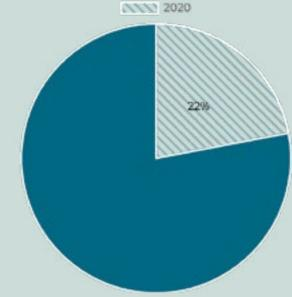


PERCENTAGE OF HDSA EMPLOYEES











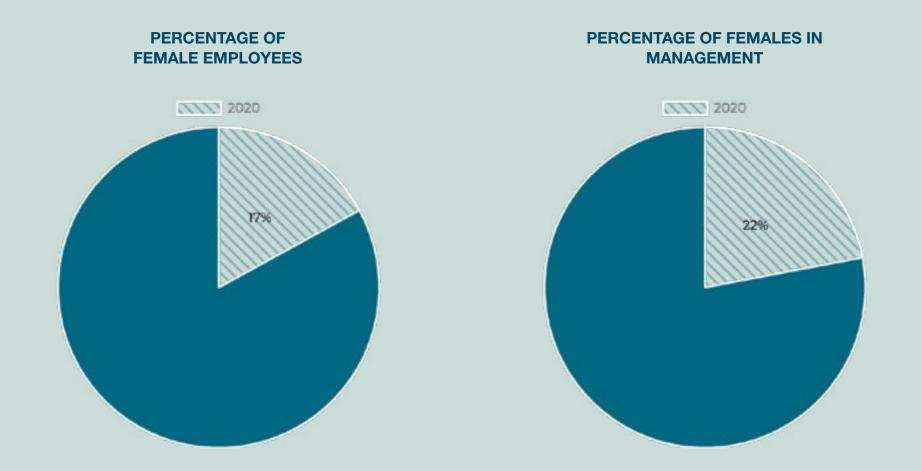
AllF3 supported 5,426 jobs by the end of December 2020. From a gender perspective, overall female representation was 17% and female representation in management was 22%. AllM continues to look for opportunities to drive greater gender equality.

*NOTE: AERCO OLLOMBO AND AMANDI ARE NOT INCLUDED AND BECAUSE THERE ARE NO SOUTH AFRICAN ASSETS, DATA RELATED TO HISTORICALLY DISADVANTAGED SOUTH AFRICANS IS NOT APPLICABLE FOR THIS FUND.

AIIF3








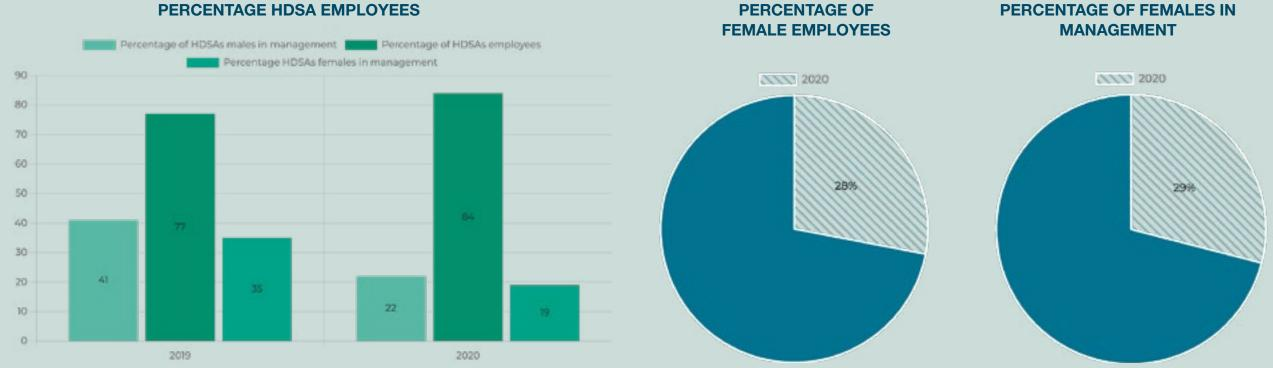


The decrease in employment numbers in 2020 is a result of construction schedules (projects reaching commercial operations and others in the preliminary stages of construction). The increase in the total percentages of historically disadvantaged South African (HDSAs) and female employees in 2020 is encouraging. However, representation in management has decreased compared to 2019.

IDEAS



4,052 TOTAL EMPLOYEES AS AT DEC 2020



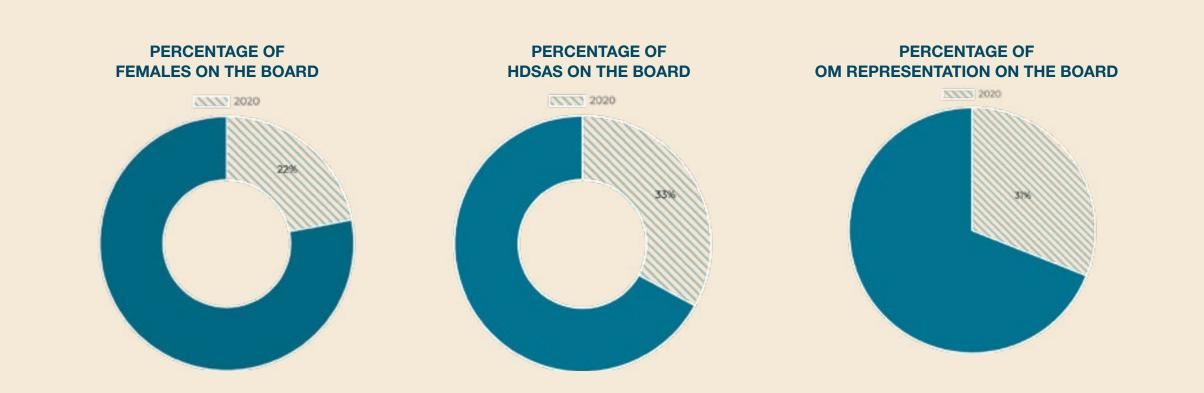
PERCENTAGE HDSA EMPLOYEES



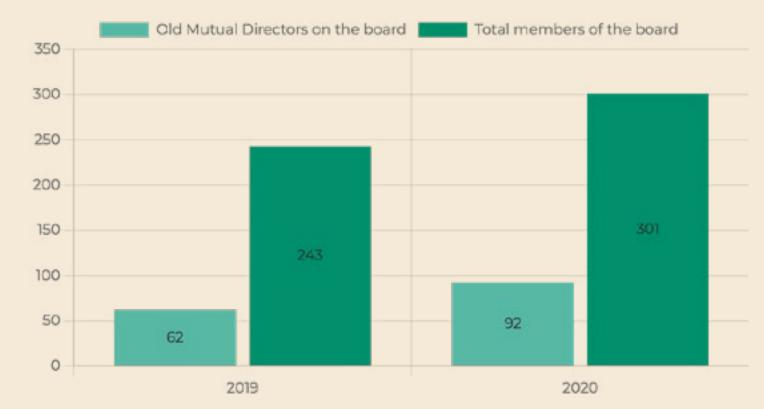
Good governance lies at the heart of a sustainable business that delivers returns for all stakeholders, including shareholders, lenders, employees, suppliers and the communities in which we invest. AllM seeks to apply good governance practices in all portfolio companies, across various African jurisdictions, with adherence to local governance-related laws and a reference to the King IV Report on good corporate governance. In our goal of driving governance performance, our investment professionals are active at the Boards and Subcommittees of portfolio companies.


In 2020 we increased our Board representation to 31%, exercising our board seat rights and further aiding active engagement. In our continued effort to achieve gender equality, female Board representation increased slightly to 22%, indicating there is still a way to go on gender equality at the Board level.

AllM continues to work with Boardroom Africa and to develop internal talent by appointing females to alternate director seats in order to mentor them to take up Board seats in the future. For South African portfolio companies, in our actions to reduce inequalities, we have started to track historically disadvantaged South African (HDSA) Board representation. HDSA Board representation in 2020 was 33%.



TOTAL MEMBERS OF THE BOARD





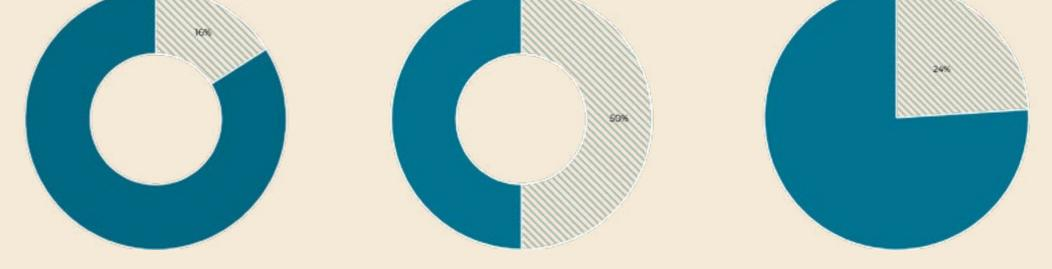


The main driver behind the shift in governance metrics from 2019 to 2020 is the exit of the fund from key investments.

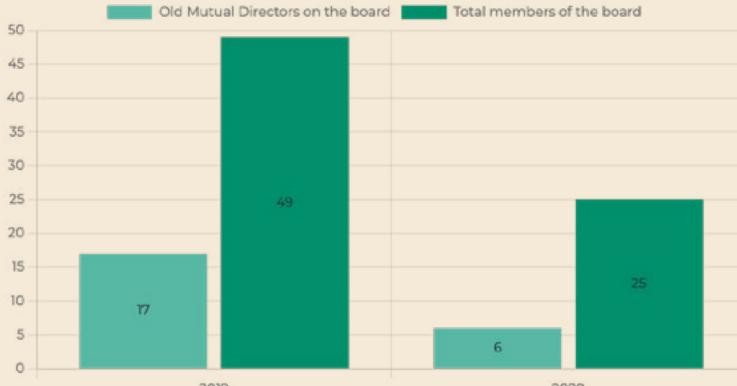
AIIF2







TOTAL MEMBERS OF THE BOARD





2020



Through 2020 the AIIF3 fund increased the number of portfolio companies under management, while holding AIIM Board representation steady with 31% active management representation. Due to these further investments the overall female representation at the Board level dropped slightly to 13%, indicating an opportunity for further improvement going forward.

AIIF3

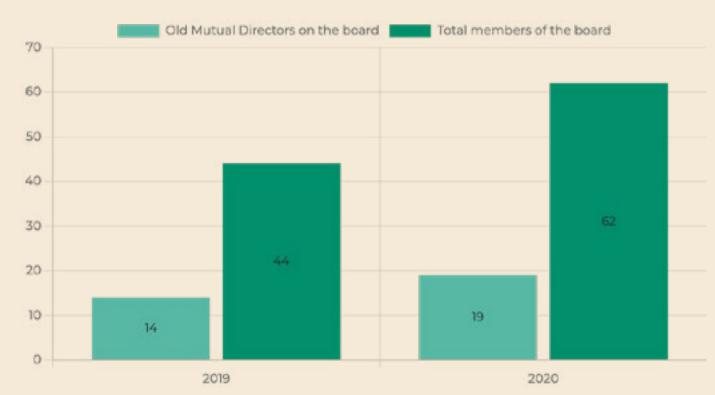








TOTAL MEMBERS OF THE BOARD








Through 2020 the IDEAS fund continued to increase the number of portfolio companies under management, while delivering on active Board engagement with 31% AIIM representation at the Boards. The fund was also able to increase female Board representation to 25%, showing progress but indicating there is still work to be done on this issue. The fund has started to track historically disadvantaged South African (HDSA) representation at the Boards, with a 47% representation as at the end of 2020.

IDEAS

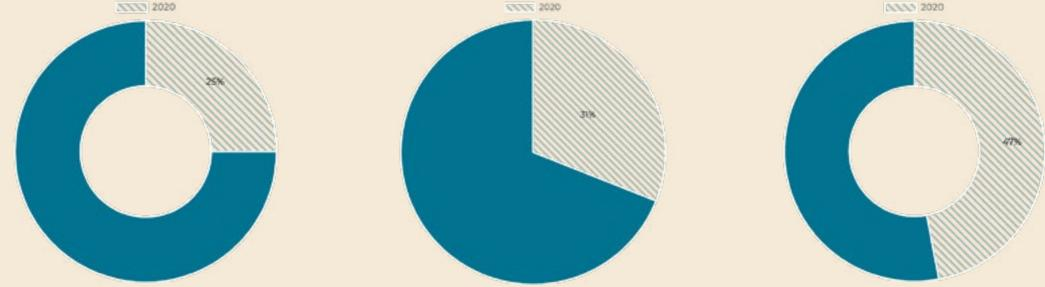




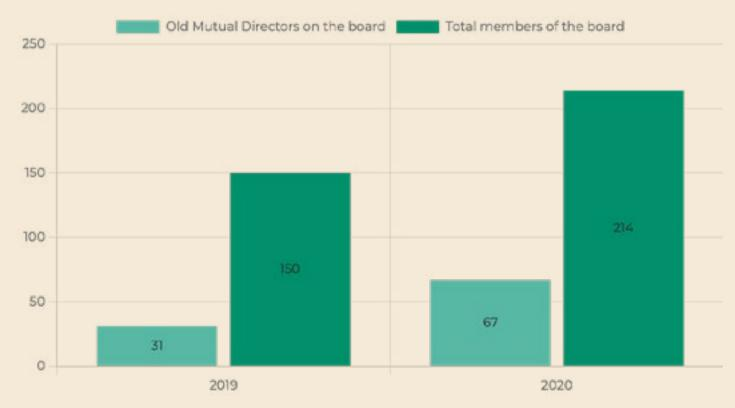
PERCENTAGE OF OM REPRESENTATION ON THE BOARD

PERCENTAGE OF HDSAS ON THE BOARD






TOTAL MEMBERS OF THE BOARD





AllM's infrastructure portfolio has demonstrated resilience through the Covid-19 pandemic, yielding strong returns while continuing to achieve positive outcomes. The portfolio company operations largely continued throughout the lock-downs due to being classified as essential services.

The strong performance and positive outcomes achieved highlights the robustness of this asset class. The portfolio was not untouched by Covid-19 with challenges faced by portfolio companies managing road networks, air transport, and operations in all sectors affected to some degree. Fortunately, the portfolio companies were able to manage the risks effectively and keep employees safe.









FLIGHTS (2019)



1,370 TOTAL KILOMETRES OF ROAD TRANSPORT ROUTE

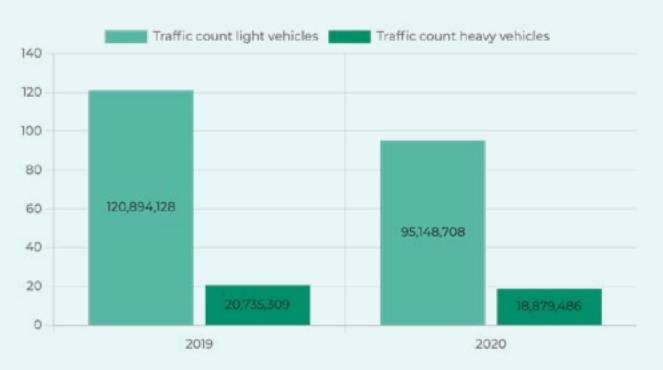
TOWERS OWNED

1,913 TELECOMMUNICATION TOWERS MLL

700,000 600,000 500,000 500,000 400,000 662,010 300,000 531,897 100,000 2019

PRODUCT THROUGHPUT (TONS)

TRAFFIC COUNT (HEAVY VS LIGHT VEHICLES) IN MILLIONS









The total number of vehicles using the road network decreased by 22% as a result of the lockdown regulations in response to Covid-19. In contrast, the digital infrastructure business saw a 15% increase.





25,894



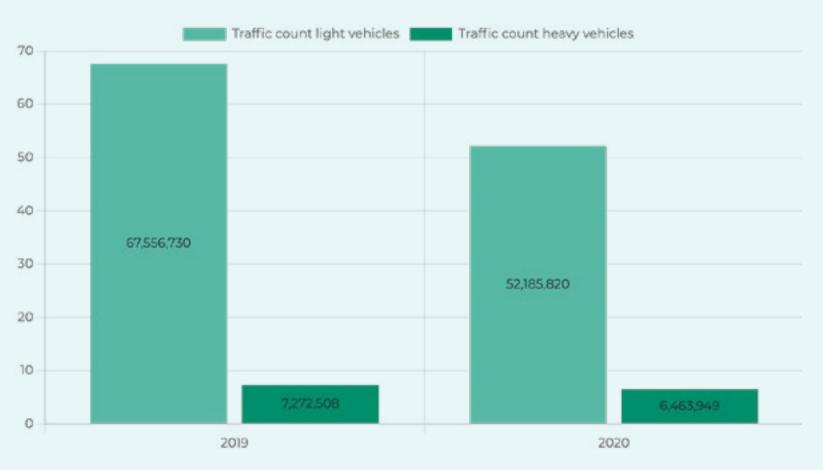


TELECOMMUNICATION TOWERS OWNED

TELECOMMUNICATION **TOWERS MLL**

TOTAL KILOMETRES OF **ROAD TRANSPORT ROUTE**

TRAFFIC COUNT (HEAVY VS LIGHT VEHICLES) IN MILLIONS





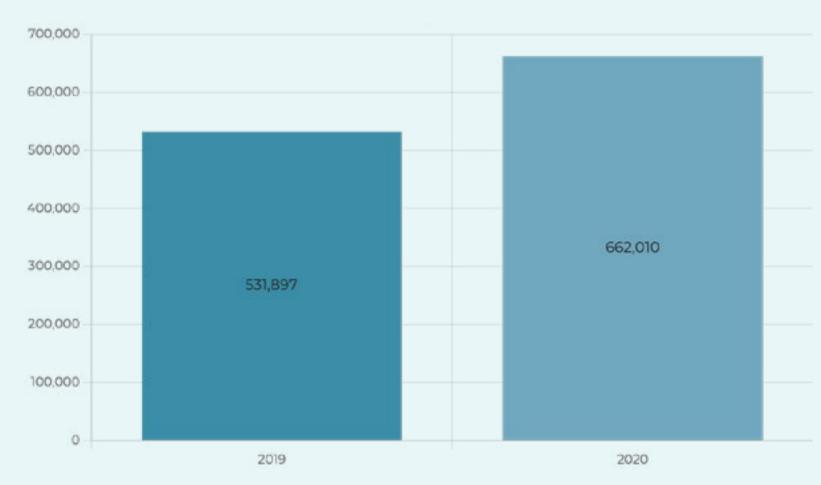
Globally, the air transport industry was severely impacted by the Covid-19 pandemic. This is reflected in severe decreases in the number of flights and passenger numbers for AIIF3, with the 2019 numbers still available. Fortunately, African Ports and Corridor Holdings saw a 24% increase in throughput tonnage in 2020.

AIIF3










PRODUCT THROUGHPUT (TONS)



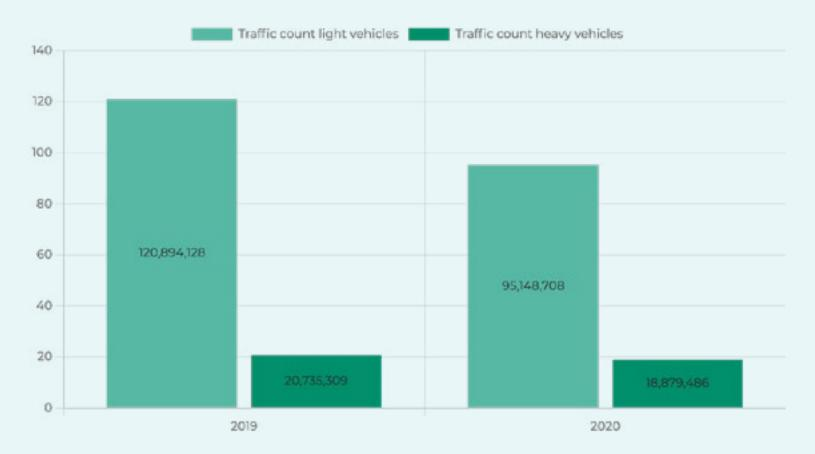
The renewable energy infrastructure contribution by IDEAS is significant, with 26 utilityscale renewable energy facilities and 2 off-grid solar portfolio companies. This is evidenced in the Energy section of this report. However, this fund also includes a gasfired power station, 100km of gas pipeline, 1,370km of road network, 108,143m² of social infrastructure building area, and over 50,500 active fibre connections in its growing digital infrastructure footprint. The road network was impacted by Covid-19 with hard lockdown measures resulting in an initial 70% drop in traffic volumes, but they were able to recover as restrictions were limited, ending the year with a 20% decrease compared to the previous year.


IDEAS





TRAFFIC COUNT (HEAVY VS LIGHT VEHICLES) IN MILLIONS







Sadly, the AIIM funds had 15 fatalities in 2020. The lost-time injury rate and days lost due to injury have increased in 2020, which is a focus point for improvement. Notable are the overall occupational health and safety training hours which significantly increased in 2020, partly driven by heightened awareness of employee safety from Covid-19.



62,168 99,754,774

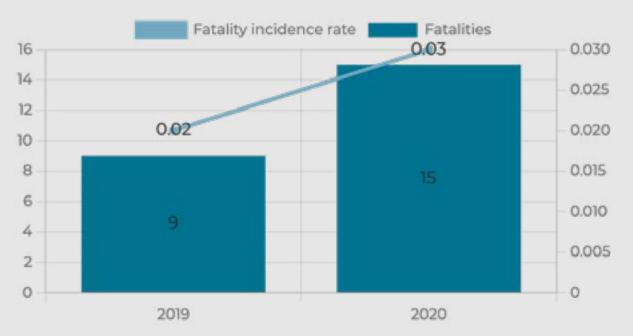




TOTAL HOURS WORKED

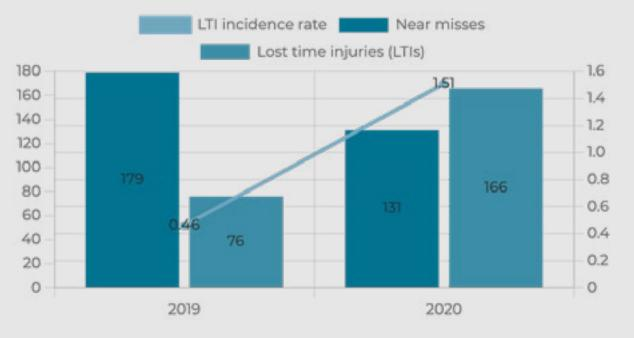
TOTAL DAYS LOST DUE TO **INJURY**


TOTAL OHS TRAINING HOURS



FATALATIES







Sadly, the AIIF2 fund had 13 fatalities in 2020. AIIM ESG Advisers are undertaking direct engagement with the portfolio companies where these risks have materialised. The lost time injuries and lost time injury rate has remained relatively constant from 2019 to 2020. Note that the near misses, days lost to injury and occupational health and safety training hours exclude IHS.

AIIF2

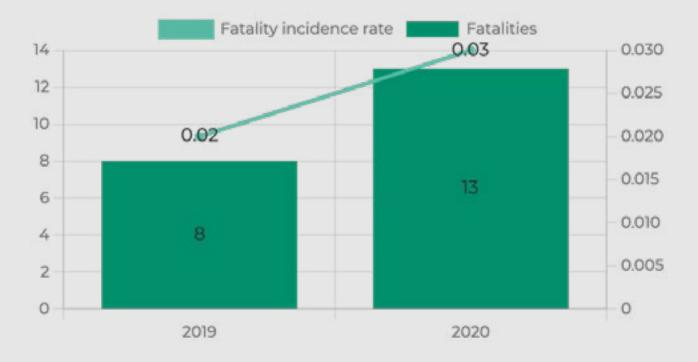




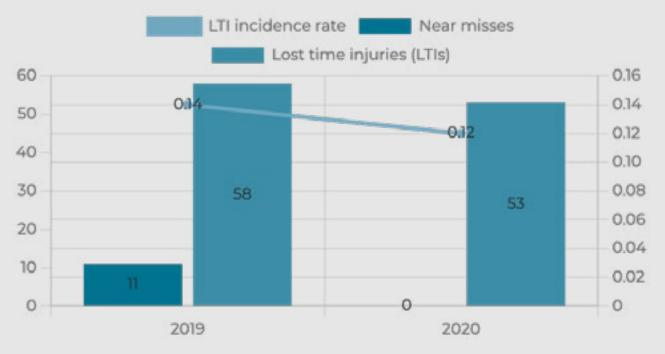
DUE TO INJURY

TOTAL OHS TRAININ HOURS





HEALTH & SAFETY INCIDENTS





The AIIF3 fund increase in lost time injuries and resulting days lost due to injuries is in part due to an increase in the investments by the fund. However, we also note the increase in the lost time injury rate, which is a focus for improvement. Note that Amandi and AERCO Ollombo airport are not included in this analysis.

AIIF3





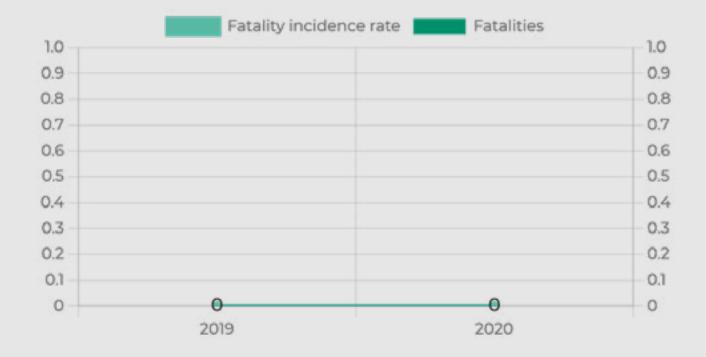
TOTAL HOURS WORKED

TOTAL DAYS LOST DUE TO INJURY

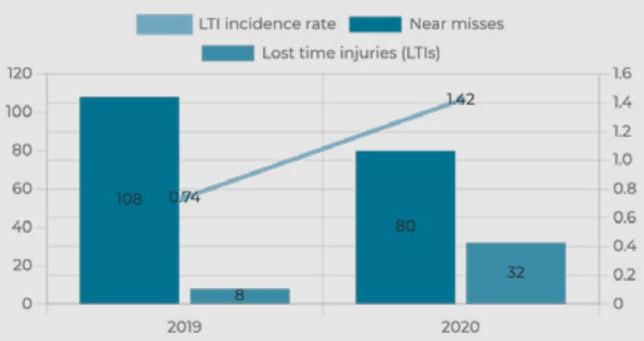
TOTAL OHS TRAINING

HOURS

FATALATIES



HEALTH & SAFETY INCIDENTS






Sadly, the IDEAS fund had two fatalities in 2020. The fund also showed a marked increase in the lost time injury rate, which is a focus for improvement. The increase in hours worked is due to the addition of investments into the fund. However, the actual days lost due to injury have remained relatively constant.

IDEAS



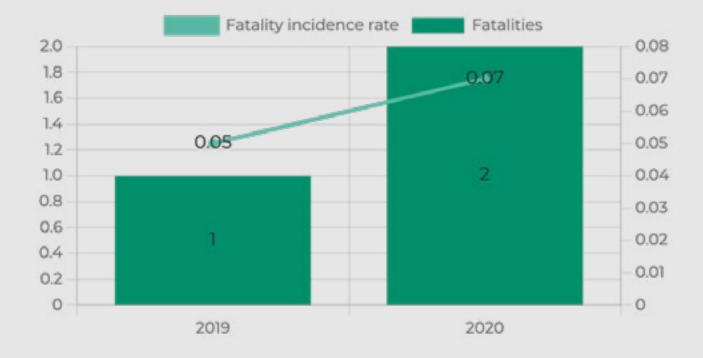




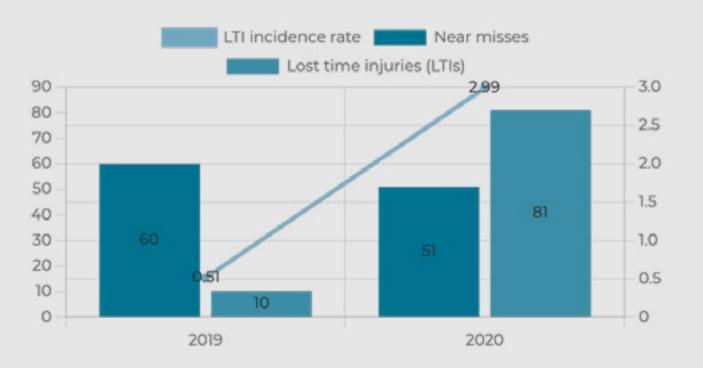




FATALATIES




HEALTH & SAFETY INCIDENTS









REALISING AFRICA'S POTENTIAL AIIM Sustainability Report

AIIM CAPE TOWN: Ground Floor, Colinton House, The Oval, 1 Oakdale Road, Newlands, Cape Town, South Africa | T +27 21 670 1234 | Email: info@aiimafrica.com

African Infrastructure Investment Managers (Pty) Ltd (Reg No 2000/001435/07) (FSP 4307) ("AIIM") is a licensed financial services provider, approved by the Financial Sector Conduct Authority (HYPERLINK "http://www.fsca.co.za" www.fsca.co.za) to provide advisory and/or intermediary services in terms of the Financial Advisory and Intermediary Services Act 37, 2002. AIIM is a wholly owned subsidiary within Old Mutual Investments (Pty) Ltd and is ultimately owned by Old Mutual Limited.

While every effort has been made to ensure the accuracy of the information contained on this website, AIIM, Old Mutual Investments (Pty) Ltd, its associated companies, its directors or employees provide no representation or warranty, express or implied, regarding the accuracy, completeness, or correctness of the information contained on this website.

Information transmitted via the internet (including email) is susceptible to unlawful access or monitoring and AIIM does not accept liability for any loss, harm or damage suffered by users as a result of such access or monitoring.

Any opinion expressed is intended for general information, is directed at institutional investors and is subject to change at any time without notice.

Applications to invest in any product referred to on this website may only be made on the basis of the offer documentation relating to that specific investment.

Should you wish to discuss a possible investment or to review our offer documentation, please contact us. This website and the information herein do not constitute an offer to sell or a solicitation of an offer to buy any securities. This website is general outline of matters related to AIIM and no representations or warranties are given or implied. The information on this website is subject to discussion, completion, and amendment and you should not rely on the contents of this website.

Investment portfolios are market-linked. Pooled products are either policy based, via a linked policy of insurance issued by Old Mutual Life Assurance Company of South Africa Ltd, which is a registered Long Term Insurer. Contractual rights and obligations of investors are set out in the relevant investor agreements and or mandates. Unlisted investments have short term to long term liquidity risks and there are no guarantees on the investment capital nor on performance. It should be noted that investments within the fund may not be readily marketable. It may therefore be difficult for an investor to withdraw from the fund or to obtain precise information about its value and the extent of the risks to which it is exposed. Market fluctuations and changes in exchange rates as well as taxation may have an effect on the value, price, or income of investments and capital contributions. Since financial markets fluctuate, an investor may not recover the full amount invested. Past performance is not necessarily a minimum precise for the future investment precise informance is not necessarily a future investment performance.

guide to future investment performance. For information about AIIM's privacy policy, please visit www.aiimafrica.com.

www.aiimafrica.com

